


SPINDLE MEASUREMENT TOOLS ANALYZER SYSTEMS



INTELLIGENT MACHINING

PRODUCTION ENGINEER, MACHINIST OR MAINTENANCE PROFESSIONAL

With our partner Lion Precision, we offer spindle measurement products that will allow you to:

- quickly prove with data the overall condition of a spindle
- determine a machine's best and worst operating speeds
- identify potential root causes of issues

PLANT MANAGER, PRODUCTION SUPERVISOR OR ENGINEERING LEAD

Imagine if you could:

- define the best machine for the job
- minimize unnecessary spindle rebuilds or replacements
- better manage your machine tools

RESEARCHER, PROFESSOR, SCIENTIST OR METROLOGIST

Imagine technology that provides you with data that will help you:

- expand your knowledge of a machine's performance
- allow you to advance a machine to a higher level of precision
- all while speeding up your research process and improving lab capabilities



SOLVE PROBLEMS FOR:

- Production / Machine Shops
- OEM Design Centers
- Maintenance / Calibration
- Universities
- National Labs

HOW IT WORKS




Mount Target in Spindle



Place Electronics



Set Up Probe Nest



Start Up Software



Align and Test

MACHINE MEASUREMENT TOOLS

Spindle Error Analyzer (SEA)



Flexible configuration for sophisticated measurements and highest precision spindles. Best analysis device available.

SpindleCheck Analyzer (SCA)



Detailed analysis of machine performance withhigh resolution.

SETUP & OPERATION



Configuration

Each measurement device comes with a configuration interface which includes the choice of multiple languages, targets, diagnostic and analytic settings that can be adjusted to any application. SEA / SCA




Oscilloscope

The Oscilloscope is a utility display that emulates a basic oscilloscope, allowing a time-based view of the data acquired on any probe channels. **SEA / SCA**



Probe Meter

Probe Meter is an analog meter indicating the current probe/target gap of the selected probe. It is often used as a tool for setup and troubleshooting. SEA / SCA



THERMAL MEASUREMENT



Thermal

Thermal testing allows for rotating or non-rotating spindle measurement to analyze the effect temperature changes have on the machine tool. It is often used in troubleshooting environmental conditions or determining thermal stability. SEA / SCA



Warm Up

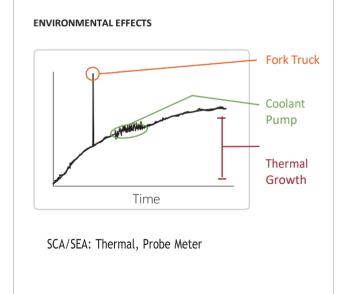
SEA

When a cold spindle begins to rotate, friction heating of the bearings causes the spindle to expand (primarily in the Z axis). Knowing the time until a machine stabilizes allows for more precise scheduling/planning, less scrap, and may expose machine frame distortions. **SEA / SCA**



Temp & Encoder Input Module

Uses sensors for monitoring temperature change. Also includes an encoder and index input for triggering the measurement.



POSITION MEASUREMENT



FFT

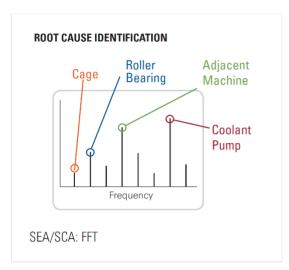
The FFT analysis test acquires data from a single probe and displays the relative amplitude of its frequency components. A graph of amplitude vs. frequency is produced. FFT data is used in identifying bearing frequencies, resonant frequencies, harmonics, RPM and structural vibration.

SEA / SCA



Position Shift

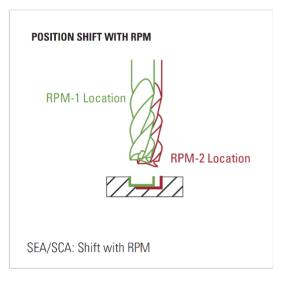
The axis of rotation of the spindle may shift location with changes in RPM. Charting any changes in position of the axis of rotation of the spindle against RPM allows the operator the ability to adjust RPM or offsets to correct any errors. SEA / SCA





Meter Module

Provides a digital display of the displacement. **SEA**





Total Error

While the individual components of the "Total Rotation Error" provide insight into specific part errors; the Total Rotation Error (total error motion) gives a general condition of a spindle and a quick comparison of the condition of spindles on multiple machines. **SEA / SCA**



Runout/TIR

Often used in manufacturing, Runout will affect the diameter of holes and straightness of cuts. It should not change dramatically with changes in speed. Changes in Runout are a potential sign of significant wear causing the system to shift or bend as the spindle turns faster. **SEA / SCA**



Synchronous Error/ Roundness Capability

The portion of the total error motion that repeats every revolution and relates to the ability of the machine to produce round features when drilling or boring in a milling operation or when doing longitudinal turning on a lathe. SEA / SCA



Asynchronous Error/ Surface Roughness

The portion of the total error motion that does not repeat from revolution to revolution. These are caused by machine vibrations and in ideal cutting conditions with a single point tool would be a reasonable indicator of the surface roughness (Ra) of the finished part. SEA / SCA



Radial Fixed Sensitive/Turning

Radial Fixed Sensitive acquires displacement in one axis relative to spindle angular location and displays the data in a polar plot. Most often used in lathe applications.

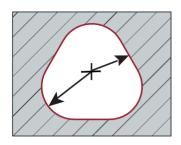
SEA / SCA



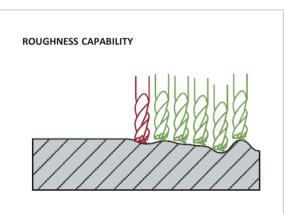
Radial Rotating Sensitive/Milling

Radial Rotating Sensitive acquires displacement data from two probes positioned 90° apart. The probes measure the X and Y displacement of the axis of rotation to generate a polar plot. Most often used when measuring mills. SEA / SCA

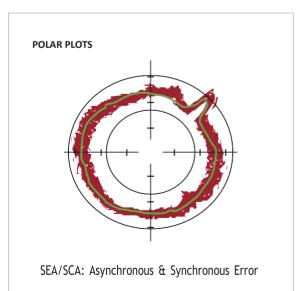
ROUNDNESS CAPABILITY



SCA/SEA: Radial Synchronous Error Motion



SCA/SEA: Radial and Axial Asynchronous Error Motion





Axial

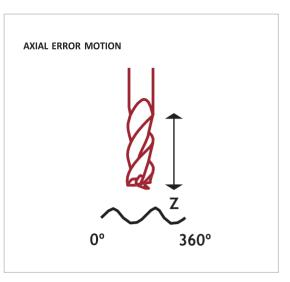
Axial Error Motion utilizes displacement data from one probe in the Z axis. The probe measures the axial displacement of the spindle. In addition to a polar plot, axial error motion can also be displayed in a linear, oscilloscope type display.

SEA / SCA



Tilt Thermal

Using two probes in either the X or Y direction, thermal tilt can determine if there is a distortion of the machine frame which will cause a much larger error than simple thermal expansion. **SEA**





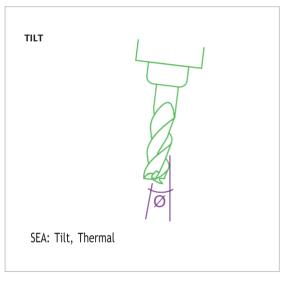
Tilt Dynamic

Using two probes in either the X or Y direction, dynamic tilt is measured to determine how much worse the synchronous error (related to roundness) and asynchronous error (related to surface roughness) are as the distance from the spindle nose increases. Results are displayed as polar plots or 3D plots. **SEA**



Donaldson Reversal

Donaldson Reversal displays data from two Radial – Fixed Sensitive tests combined in such a way that form errors in the target (out of roundness) are separated from the synchronous error motion of the spindle. **SEA**



HARDWARE



Travel Case SEA / SCA

SELECT A PRODUCT FAMILY

To find the right product, determine the following criteria:



STANDARDS & REFERENCES

- ISO230: Test Code for Machine Tools, Part 3: Determination of Thermal Effects (SEA/SCA) Part 7: Geometric Accuracy of Axes of Rotation(SEA/SCA) Part 2: Determination of Accuracy and Repeatability of Positioning Numerically Controlled Axes (SCA).
- ANSI/ASME Standard B5.54-2005, Methods for Performance Evaluation of CNC Machining Centers (SEA/SCA)
- ANSI/ASME B5.57-2012, Methods for Performance Evaluation of CNC Turning Centers (SEA/SCA)
- ANSI/ASME B89.3.4-2010, Axes of Rotation, Methods for Specifying and Testing (SEA/SCA)
- JIS B 6190-7, Test Code for Machine Tools Part 7, Geometric Accuracy of Axes of Rotation (SEA/SCA)





		SEA	SCA
		Spindle Error Analyzer	Spindle Check Analyzer
	Max RPM	No Limit*	120000
PERFORMANCE	Min RPM	<1	12
	Using Long Tool (>300mm)	\checkmark	
	Using Short Tool (<300mm)	\checkmark	\checkmark
	Channels/Package	1-5	3
	Meter Module	\checkmark	
RE	Encoder Input	✓	
M WC	Temperature Module (7 sensors)	\checkmark	
HARDWARE	Lathe/Swiss Adapters	✓	✓
	Carrying Case	✓	✓
z	Probe Meter	\checkmark	\checkmark
OPERATION	Oscilloscope	✓	✓
	Automated Testing	✓	
	Analysis Configuration	✓	
	Total Error	\checkmark	\checkmark
	Fixed Sensitive Radial	\checkmark	\checkmark
	Axial	\checkmark	\checkmark
INO	Runout/TIR	\checkmark	\checkmark
DTA.	Rotating Sensitive Radial	✓	\checkmark
/ R(Roughness/Asynchronous	\checkmark	\checkmark
MIC	Roundness/Synchronous	✓	\checkmark
DYNAMIC / ROTATING	Donaldson Reversal	\checkmark	
	Tilt Dynamic	\checkmark	
POSITION	Position Shift (Shift vs. RPM)	✓	✓
	Vibration	✓	✓
	FFT	✓	✓
THERMAL	Thermal Drift (Non-Rotating)	✓	\checkmark
	Warm-Up (Rotating)	✓	\checkmark
	Tilt Thermal	✓	
	Brochure Page »	10	12

* Limited by DAQ speed and number of channels.

Export License - Because of high resolutions, export of some systems to some countries requires an export license.



SPINDLE ERROR ANALYZER

Expand your capabilities with the ultimate in precision and analysis.

SELECTION STEPS:

1.

2.

Spindle Application

Spindle based on air bearing Nanometer precision, often with two measurementranges (10 & 50 micrometers).

Spindle based on oil bearing Applications with precision requirements in the tens of nanometers that need a larger range of 50 micrometers plus thermal growth ranges of 250 micrometer.

Spindle based on rolling element bearings (hybrid) Sub-micrometer precision hybrid spindles with higher speed and accuracy needing a 50 micrometer range for dynamic measurements and up to 250 micrometer ranges for the thermal measurements.

Spindle based on rolling Element Bearings (Conventional) High quality production spindles with micrometer precision requirements wanting to test dynamic performance plus thermal growth measurements of 50 and 250 micrometer range.

Number of Probes Required

The number of probes required will be based on the measurement requirements you have. The numbers of probes was determined on the product selection table on page 9.

3.) Accessories

Temp Encoder Module Select this accessory if you want to use sensors for monitoring temperature change. Also includes an encoder input for triggering the measurement (TMP190).

Meter Module Provides a digital display of the displacement in metric or inch units (MM190).

4.)

Enclosures Slots Selected based on the number of channels required

(# of probes + accessories + any future expansion)

5.)

Probe & Calibration Range

While there are standard calibrations, Lion Precision can customize calibration ranges to fit your specific needs.

See the table on page 11 for an overview of these selection options





MFG3-1905 MASTERBALL 1" SINGLE or DOUBLE. FIXED ECCENTRICITY. 20MM SHANK




4900-0001 & 4900-0002 3 PROBE NEST. OPTIONAL 5 PROBE ADAPTOR



PROBES



P017-8900 USB WITH SEA SOFTWARE



		Acces	sories	ies Enclosure		ts	Range	
Spindle & Application	Number of Probes	TMP190	MM190	3	6	8	50 µm	250 µm
- P	3			MSSF-2343	MSSF-2346	MSSF-2348	٧	٧
nal) /brid		٧			MSSF-2356	MSSF-2358	v	٧
herr ng (H)			٧		MSSF-2366	MSSF-2368	v	٧
Air Bearing (Thermal) Oil-Bearing Rolling Element (Hybrid)		٧	٧		MSSF-2376	MSSF-2378	v	٧
iring il-Be ilem	5				MSSF-2546	MSSF-2548	v	٧
Веа Лg E		٧			MSSF-2556	MSSF-2558	٧	٧
Air ollir			٧			MSSF-2568	V	٧
~		٧	٧			MSSF-2578	٧	٧
	3			MSSS-1343	MSSS-1346	MSSS-1348		٧
		٧			MSSS-1356	MSSS-1358		٧
ient nal)			٧		MSSS-1366	MSSS-1368		٧
llem		٧	٧		MSSS-1376	MSSS-1378		٧
Rolling Element (Conventional)	5				MSSS-1546	MSSS-1548		٧
		٧			MSSS-1556	MSSS-1558		٧
ě Č			٧			MSSS-1568		٧
		٧	٧			MSSS-1578		٧

Velocity Shipping Product







P014-2292 CALIBATION CHECK FIXTURE



4900-0108 HEX KEY





P017-0100 TRAVEL CASE

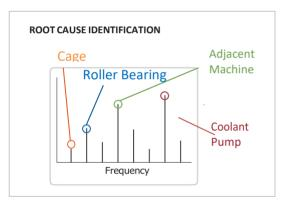


SPINDLE CHECK ANALYZER

Analyze machine performance for detailed analysis and troubleshooting

Benefits include:

- Portable hardware & easy set-up
- Important data clearly displayed including Polar Plots, Oscilloscope & FFT graphs
- Ideal for the technical user that wants to link error motions to possible root causes



SELECTION STEPS:

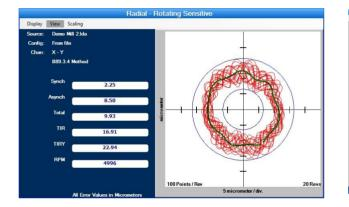
(1.) Target Pin Size

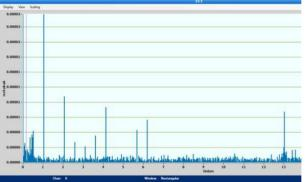
Region	Precision	Target Pin Size	Part #
WORLD	Standard	8mm	MFG5-0235
		20mm	MFG5-0233
		Velocity S	hipping Product

*Electronics also included.











*Electronics also included.



SCA KIT*

4490-0515 FIVE METER USB CABLE







P017-7490 TRAVEL CASE

ACCESSORIES

SCA



MFG5-1240 8 MM TARGET PIN MFG5-1241 20 MM TARGET PIN

SEA



4900-0026

MASTERBALL 1" DOUBLE ADJUSTABLE ECCENTRICITY 20MM SHANK



8017-3911	ADAPTOR 1.00"
	DIAMETER WITH FLATS
8017-3901	ADAPTOR 1.00"
	DIAMETER WITHOUT FLATS
8017-3912	ADAPTOR 1.25"
	DIAMETER WITH FLATS
8017-3902	ADAPTOR 1.25"
	DIAMETER WITH FLATS
8017-3905	20 MM DIAMETER
	WITHOUT FLATS
8017-3906	25 MM DIAMETER
	WITHOUT FLATS
8017-3910	3/4" DIAMETER
	WITH FLATS
8017-3900	3/4" DIAMETER
	WITHOUT FLATS

These lathe adaptors insert into the tool holder and may be used to mount a probe holder.

IBS Precision Engineering BV (Head Office)

Esp 201 5633 AD Eindhoven, The Netherlands Tel: +31 40 290 1270 E-mail: info@ibspe.com www.ibspe.com

IBS Precision Engineering Deutschland GmbH

Leitzstraße 45 70469 Stuttgart, Germany Tel: +49 711 490 66 230 E-mail: info@ibspe.de www.ibspe.de

IBS Precision Engineering France sarl

10 rue Michel Servet 59000 LILLE Cedex, France Tel: +33 3 66 21 25 24 E-mail: info@ibspe.fr www.ibspe.fr

IBS Precision Engineering Ltd

Blythe Gate, Blythe Valley Park, Solihull B90 8AH, United Kingdom Tel: +44 7464210568 E-mail: info@ibspe.com www.ibspe.com